DOMINGUEZ

45,570 SF

TECHNOLOGY CENTER

Available For Lease



VALUE ADVANTAGE

Potential merchandise processing fee savings with Foreign Trade Zone 202 activation

Master Planned Center

Close to Ports of Los Angeles, Long Beach and Los Angeles International Airport

Convenient access to the San Diego (405), Harbor (110), Long Beach (710), Artesia (91) and Terminal Island (103) Freeways.

Near Intermodal Container Transfer Facility

SPECIFICATIONS

BUILDING SIZE: 45,570 SF

OFFICE SIZE: 2,750 SF

LAND SIZE: 121,532

POWER: 800 amps, 277/480 volts,

3 phase, 4 wire

WAREHOUSE LIGHTING: LED

SPRINKLER SYSTEM: .60 GPM/3,000SF

EFSR Ready

PARKING SPACES: 51

MINIMUM CLEARANCE: 30'

TURNING RADIUS: 135'

DOCK HIGH TRUCK POSITIONS: 15 - 9'x 10'

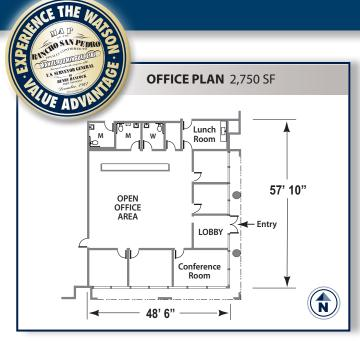
GROUND LEVEL RAMP: 1 - 12'x 14'

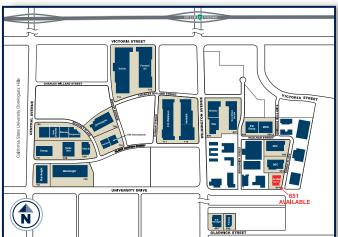
BAY SPACING: 50' x 52' (Typical)

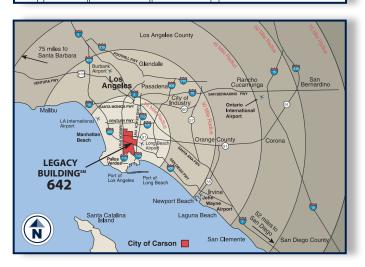


TECHNOLOGY CENTER

Available For Lease









For Further Information Please Contact:

Lance Ryan

Iryan@watsonlandcompany.com

Mike Bodlovich

mbodlovich@watsonlandcompany.com

Bridgette Sanossian

bsanossian@watsonlandcompany.com

Phone 310.952.6401 Fax 310.522.8788

